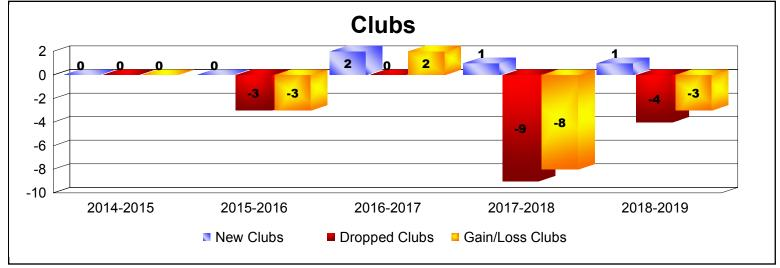
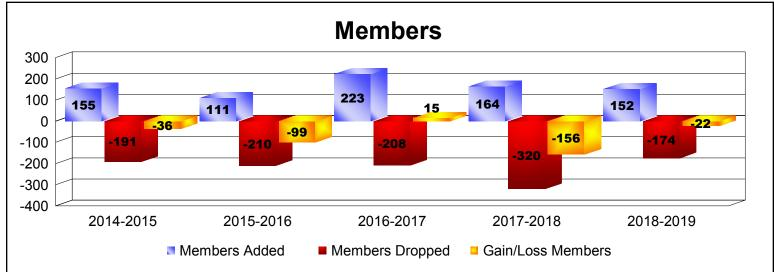
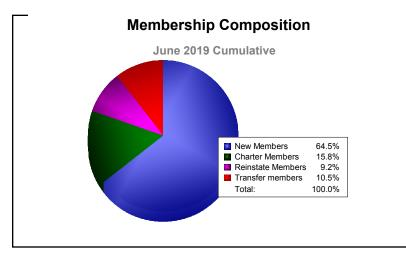
District 31 L

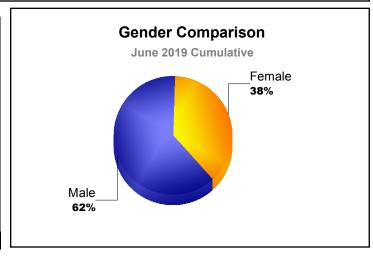
As of June 2019 Cumulative

| Year | New Clubs | Dropped Clubs | Gain/ Loss Clubs | New Members | Charter Members | Reinstate Members | Transfer Members | Total Member Added | Total Members Dropped | Gain/ Loss Members |
|-----------|--------------|------------------|------------------------|----------------|--------------------|----------------------|---------------------|--------------------------|-----------------------------|--------------------------|
| 2014-2015 | 0 | 0 | 0 | 126 | 5 | 7 | 17 | 155 | -191 | -36 |
| 2015-2016 | 0 | -3 | -3 | 101 | 0 | 2 | 8 | 111 | -210 | -99 |
| 2016-2017 | 2 | 0 | 2 | 145 | 67 | 6 | 5 | 223 | -208 | 15 |
| 2017-2018 | 1 | -9 | -8 | 116 | 28 | 5 | 15 | 164 | -320 | -156 |
| 2018-2019 | 1 | -4 | -3 | 98 | 24 | 14 | 16 | 152 | -174 | -22 |
| Average | 1 | -3 | -2 | 117 | 25 | 7 | 12 | 161 | -221 | -60 |









MBR0065 Page 1 of 1 10/3/2019 3:10:11PM